THINKHQ/METRO NEWS LIFE IN ALBERTA'S BIG CITIES -VIEWS ON QUALITY OF LIFE-

March 2016

Marc Henry, President ThinkHQ Public Affairs Inc. MLH@THINKHQ.CA 587.774.2395



Copyright © 2016 All contents of this document are the exclusive property of ThinkHQ Public Affairs Inc. All rights are reserved.

Permission to reproduce, redistribute and/or refer to our copyrighted property is granted on the condition that all such use gives proper attribution to the "ThinkHQ/Metro News Poll".

RESEARCH METHODOLOGY

- Study fielded via online research panel
 - Field dates: February 29 to March 5, 2016
 - Panel source: Voice of Alberta & Angus Reid Forum
- Edmonton (n=417) and Calgary (n=452)
- Weighted to reflect gender and age of city of Calgary and city of Edmonton according to Stats Canada
- This online survey utilizes a representative but non-random sample, therefore margin of error is not applicable. However, a probability sample of this size would yield a margin of error of +/- 4.6 percentage points (Calgary) and +/-4.8 percentage points (Edmonton) at a 95% confidence interval.
- Accuracy of sub-samples of the data decline based on sample sizes



VIEWS ON QUALITY OF LIFE

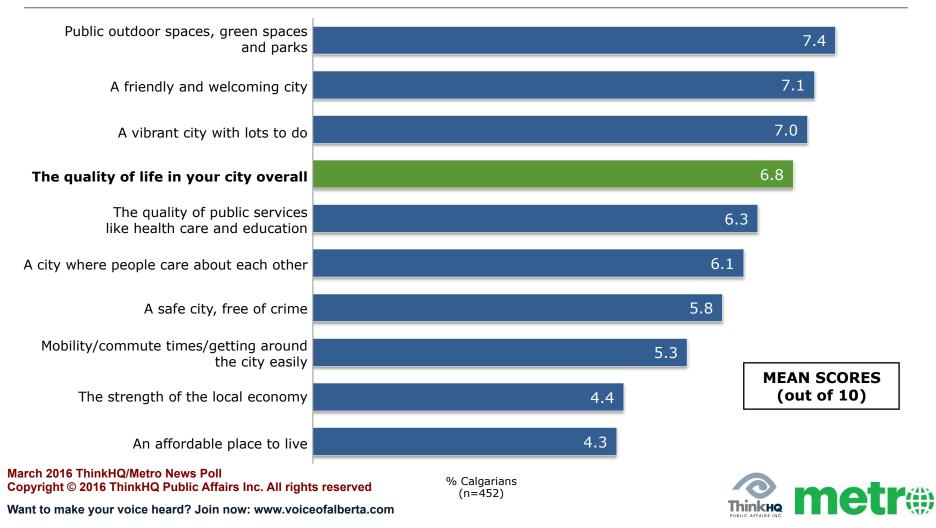


March 2016 ThinkHQ/Metro News Poll Copyright © 2016 ThinkHQ Public Affairs Inc. All rights reserved



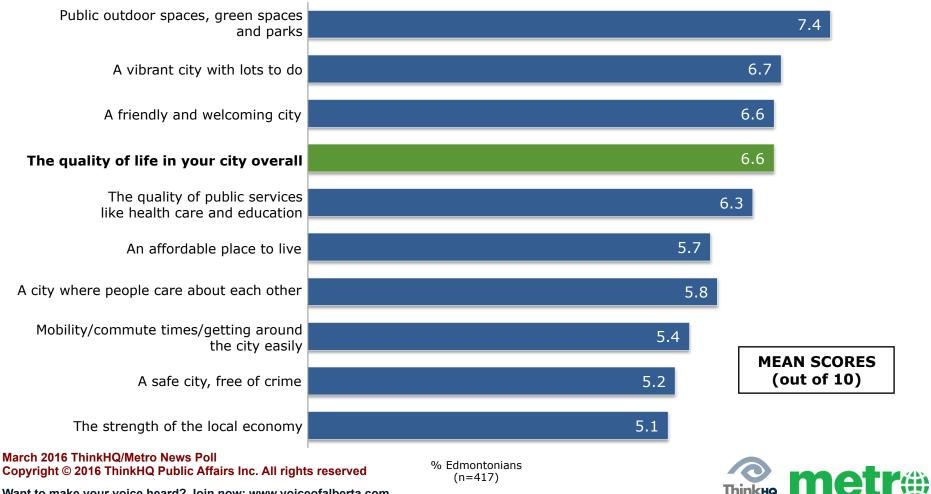
CALGARIANS RATE QUALITY OF LIFE ATTRIBUTES

How would you personally **rate your city** on the following attributes? Please use a scale anywhere from 1 to 10 where 10 means you feel it is excellent and 1 means you feel it is very poor when it comes to...?



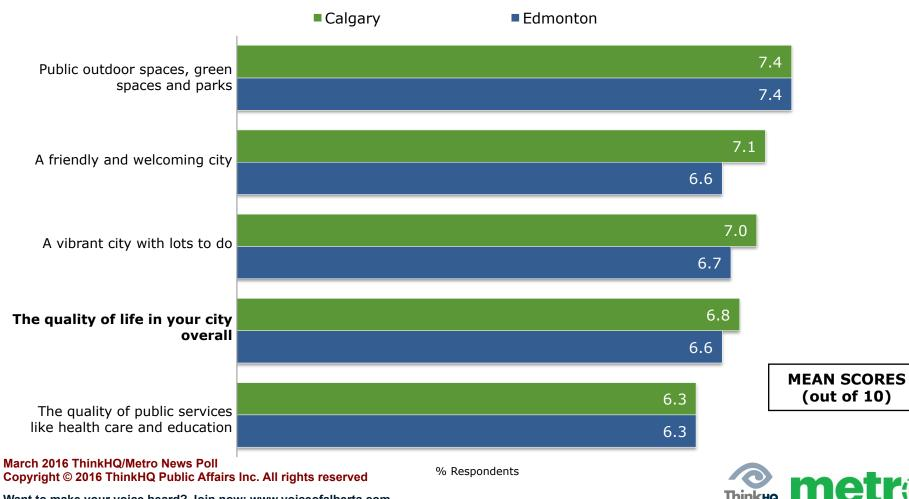
EDMONTONIANS RATE QUALITY OF LIFE **ATTRIBUTES**

How would you personally rate your city on the following attributes? Please use a scale anywhere from 1 to 10 where 10 means you feel it is excellent and 1 means you feel it is very poor when it comes to ...?



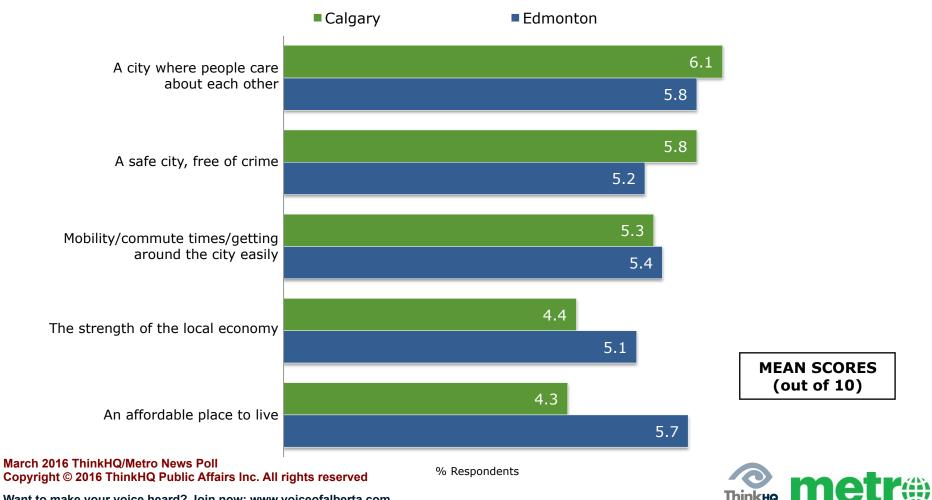
CITY QUALITY OF LIFE ATTRIBUTE RATINGS -Calgary vs. Edmonton-

How would you personally **rate your city** on the following attributes? Please use a scale anywhere from 1 to 10 where 10 means you feel it is excellent and 1 means you feel it is very poor when it comes to...?



CITY QUALITY OF LIFE ATTRIBUTE RATINGS -CALGARY VS. EDMONTON-

How would you personally rate your city on the following attributes? Please use a scale anywhere from 1 to 10 where 10 means you feel it is excellent and 1 means you feel it is very poor when it comes to ...?





Want to have your say about topics and issues that affect Albertans?

Voice of Alberta is a rapidly growing online community of Albertans who are interested in shaping the future of their community, province and nation. We bring current political, business and social issues to you and ask for your views. In return, we share the results in publications like the one you're reading now, through traditional and social media, and in member-exclusive newsletters.

Join and have your say at: www.voiceofalberta.com

Marc Henry, President ThinkHQ Public Affairs Inc. MLH@THINKHQ.CA 587.774.2395



Copyright © 2016 All contents of this document are the exclusive property of ThinkHQ Public Affairs Inc. All rights are reserved.

Permission to reproduce, redistribute and/or refer to our copyrighted property is granted on the condition that all such use gives proper attribution to the "ThinkHQ/Metro News Poll".